

Project Name:	
Location:	
Item #:	Qty:
Model:	

STANDARD DEPTH BEER DISPENSERS

MODEL: BBD-2428 BBD-5928/2 BBD-6928/2 BBD-8028/2 BBD-9028/2

BBD-5928/2 BBD-2428 BBD-6928/2 BBD-8028/2 BBD-9028/2 ELECTRIC 115V / 60Hz / 1Ph 7' (2.1m) NEMA 5-15P cord set included **NEMA 5-15P**

3RD PARTY APPROVALS



Intertek

Intertek

BERG WARRANTY -

Berg beer dispensers are warrantied for 2 years on parts & labor, 5 year warranty on the compressor.

For warranty service on these products please call National Service America (NSA) at 1-877-672-7740.

Berg's Standard Depth Beer Dispensers are an easy way to offer up cold and refreshing draft beers to your patrons. These units feature stainless steel tap tower(s) that allow you to fill pint glasses and pitchers straight from the keg. Available in a wide range of sizes that can hold a number of different sized keg barrels both for use and storage. Adjustable shelves are also included for optional bottle or can storage. These units have solid black vinyl locking doors that conceal the contents inside and keep them secure after hours. The thick stainless steel top and built-in drip trays allow for easy clean-up. These models are ETL Listed, ETL Sanitation and backed by a 2 year warranty on parts and labor and a 5 year warranty on the compressor.

FEATURES AND CONSTRUCTION -

- Heavy duty, wear resistant laminated black vinyl front and sides
- All stainless steel countertop, tap towers and drip trays
- Interior is all stainless steel floor and inner walls
- 3" diameter stainless steel insulated beer columns
- Environmentally-friendly R290 refrigerant
- Side mounted compressor optimizes interior space
- Foamed-in-place polyurethane high density cell insulation throughout the entire cabinet
- Includes plastic coated wire shelves for additional storage

NOMINAL STORAGE CAPACITY —

BBD-2428	7.8 Cu Ft (221 L)
BBD-5928/2	19 Cu Ft (538 L)
BBD-6928/2	23.3 Cu Ft (660 L)
BBD-8028/2	25.8 Cu Ft (731 L)
BBD-9028/2	32 Cu Ft (906 L)

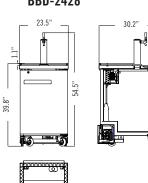
TEMPERATURE —

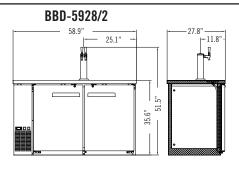
 These models are designed to operate in an environment where temperature and humidity do not exceed 75°F (24°C) and 55% relative humidity



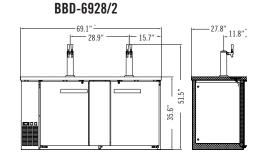
STANDARD DEPTH BEER DISPENSERS

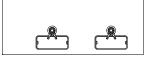
BBD-2428



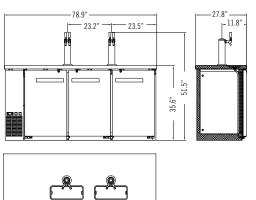


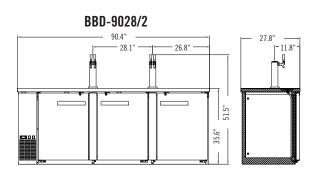














Model	BBD-2428	BBD-5928/2	BBD-6928/2	BBD-8028/2	BBD-9028/2
Doors	1	2	2	3	3
Tap Towers	1	1	2	2	2
Kegs (Half Barrels)	1	2	3	4	4
Net Volume (Cu. Ft.)	7.8 Cu. Ft.	19 Cu. Ft.	23.3 Cu. Ft.	25.8 Cu. Ft.	32 Cu. Ft.
Overall Dimensions (in)	23.5" × 30.2" × 39.8"	58.9" × 27.8" × 35.6"	69.1" × 27.8" × 35.6"	78.9" × 27.8" × 35.6"	90.4" × 27.8" × 35.6"
Interior Dimensions (in)	19.5" × 18.1" × 28.6"	46.3" × 21.9" × 30.5"	56.5" × 21.9" × 30.5"	66.4" × 21.9" × 30.5"	77.8" × 21.9" × 30.5"
Refrigerant	R290	R290	R290	R290	R290
Horsepower	1/4	3/7	3/7	1/2	1/2
Voltage/Hertz/Phase	115/60/1	115/60/1	115/60/1	115/60/1	115/60/1
Amps	1.92	3.5	3.5	4.1	4.1
Net Weight (lbs)	133 lbs	254 lbs	298 lbs	320 lbs	364 lbs
Gross Weight (lbs)	177 lbs	298 lbs	342 lbs	374 lbs	408 lbs
Shipping Dimensions (in) $W \times D \times H$	26" × 32.3" × 44.9"	61.2" × 30.5" × 42.1"	71.5" × 30.5" × 42.1"	81.3" × 30.5" × 42.1"	91.7" × 30.5" × 42.1"

Due to periodic changes in designs, methods, procedures, policies and regulations, the specifications contained in this document are subject to change without notice. While we exercise good faith efforts to provide information that is accurate, we are not responsible for errors or omissions in information provided or conclusions reached as a result of using the specifications. By using the information provided, the user assumes all risks in connection with such use.